Original article

Negative correlation between the number of sunspots and the occurrence of ⁷Be and ²²Na in the surface air and their contribution to radiation doses

Drago Brodnik¹, Denis Glavič-Cindro¹, Matjaž Korun¹, Marijan Nečemer¹, Petra Maver-Modec², Toni Petrovič¹, Tim Vidmar³, Branko Vodenik¹, and Benjamin Zorko¹

¹ Jožef Stefan Institute, Ljubljana, Slovenia

² Danfoss Trata d.o.o., Danfoss District Energy, Ljubljana, Slovenia

³ Belgian Nuclear Research Centre, Mol, Belgium

[Received in September 2019; Similarity Check in September 2019; Accepted in December 2019]

This article presents yearly mean concentrations of cosmogenic radionuclides ⁷Be and ²²Na occurring in dry and wet depositions (fallout) and aerosols. Time dependencies negatively correlated with the yearly mean number of sunspots. Activity concentrations of ⁷Be and ²²Na in aerosols in the surface air had a correlation of near-unity. ⁷Be in aerosols exhibited a smoother time dependence than ²²Na, implying that the production of ²²Na is more sensitive to the solar activity than the production of ⁷Be. The effect of the measured doses on the general population through internal and external exposure to radiation from cosmogenic radionuclides was small.

KEY WORDS: aerosols; assessed radiation doses; cosmogenic radionuclides; dry deposition; systematic influences; wet deposition

⁷Be and ²²Na are naturally occurring radionuclides that are produced in the stratosphere and upper troposphere by interactions between the galactic cosmic rays and secondary neutrons with the atomic nuclei of nitrogen, oxygen, and argon (1-4). These radionuclides attach to aerosol particles with diameters of 0.3–0.6 µm and reach the ground-level (surface) air through convection. Their residence time in the atmosphere is around 20 days (5, 6). The presence of ⁷Be and ²²Na is detected regularly in aerosols, rainwater (wet fallout), and dry deposition through environmental radioactivity monitoring (ERM) programmes (7–9). These ERMs are designed to assess exposure doses for the general population through various sources of external radiation and pathways of radionuclide intake. They are also used to verify reported emissions from sources of radioactive contamination. Current sampling methods and measurements are not sensitive enough to assess spatial and temporal distribution of 7Be and 22Na in the surface air at high resolution. However, by averaging activity concentrations and dry or wet deposits over the results measured at more locations over several time points it is still possible assess long-term dependencies of activity concentrations of 7Be and ²²Na in the surface air.

The aim of this study was to demonstrate the ability long-term ERM programs currently implemented in Slovenia to measure cosmogenic radionuclides, assess exposure doses for the general population, and assess how ⁷Be and ²²Na in the surface air are related to the number of sunspots. To this end, we averaged the measurement results across sampling locations over a one-year period. The production of these radionuclides depends on the spectrum of the cosmic rays, which is influenced by the solar wind inducing a deflection of the cosmic rays from the inner parts of the solar system. The effect of the solar wind can decrease the flux of low-energy cosmic rays (below 1 TeV/nucleon) in the Earth's orbit by an order of magnitude, whereas at higher energies the influence is weaker (4). Since the solar wind depends on the solar activity, which is reflected in the number of sunspots, the concentrations of ⁷Be and ²²Na are expected to negatively correlate with the occurrence of sunspots.

In this paper we present the calculated means of the measurement results and discuss the one-year averages in terms of this production mechanism.

MATERIALS AND METHODS

Slovenia has set up an environmental radioactivity monitoring network operating around the nuclear power plant Krško and at a reference location in Ljubljana. This monitoring network comprises sampling stations of rainwater (wet fallout), dry fallout, and aerosols (7).

Rainwater is collected at four locations every month, with the collectors having an effective sampling surface of

Corresponding author: Benjamin Zorko, Jožef Stefan Institute, Jamova cesta 39, SI-1000 Ljubljana, Slovenia, E-mail: *benjamin.zorko@ijs.si*

 0.25 m^2 . Rainwater samples are added boron and oxalic acid and the solutions evaporated to dryness (10, 11). The dry residues are then transferred to plastic canisters, pressed and measured on high-resolution gamma-ray spectrometers for two days.

Dry fallout is collected at nine locations with Plexiglas plates (with a surface area of 0.3 m^2) covered with a thin layer of Vaseline and placed at a height between 1.8 and 2 m above ground for one month. The collection efficiency is 20 % (10). After the month is over, Vaseline is removed from the plate by scraping, transferred to plastic canisters, and melted at a temperature of 60 °C to obtain a consistent sample structure with a well-defined geometry. The samples are then measured on high-resolution gamma-ray spectrometers for approximately one day.

Aerosols are collected with aerosol samplers at nine locations. However, only two locations have high-volume samplers installed (since 2006), with a typical sampling volume between 110,000 and 150,000 m³ of air per month. Other sampling sites operate with low-volume samplers. Aerosol filters are collected monthly, squeezed into plastic canisters, and pressed. The actual thickness of filter material is determined on the next day to allow filter material to relax. Samples are measured on high-resolution gamma-ray spectrometers four days after the end of sampling period to allow thoron daughters to decay.

There are 10 high-purity Germanium (HPGe) gammaray spectrometers available with the efficiency between 24 and 70 % relative to that of a 3.3 inch NaI crystal, 0.7-1.0 keV resolution at low energies and 1.9-2.2 keV at 1333 keV, and graded shields (12-14). The spectrometers are connected to the Canberra's GenieESP spectroscopy platform (Meriden, CT, USA) (15). The acquired spectra are analysed automatically, taking into account the actual sample dimensions, matrix, and density (16). Coincidencesumming corrections for ²²Na are performed according to the method proposed by McCallum and Coote (17) as described by Korun and Martinčič (18).

RESULTS

Figures 1–4 show average yearly means of ⁷Be and ²²Na activity concentrations over the sampling sites and the incidence of sunspots (19). The activity concentrations of ⁷Be are presented without uncertainties, since the dispersion of points from a smooth curve originates from the dispersion of yearly means calculated for different sampling sites. For samples of dry residue the collection efficiency is influenced by the saturation of the Vaseline surface and the washout. In other words, dispersion largely reflects transient sampling conditions at various locations rather than the uncertainties originating from sample preparation and measurement.

Figure 3 shows the time dependence of yearly mean deposition obtained from rainwater samples. Scattered time dependence indicates the influence of systematic effects, which are not effectively taken into account. On the other hand, uncertainties in ²²Na activities reflect those in counting statistics and peak evaluation. The time covered by these measurements extends only to the past 12 years, during which aerosol sampling has been effective enough to allow the collected ²²Na activities to exceed the decision threshold. This, however, occurs only during the warm season. During the cold season, lasting six months, ²²Na is not detected, which has a systematic influence on ²²Na activity means. This could be due not only to the weaker transport of ²²Na to the surface air in the cold season but also due to the weaker transport of argon into the stratosphere, which decreases its concentration there. Systematic influences of the missing results on yearly means were assessed according

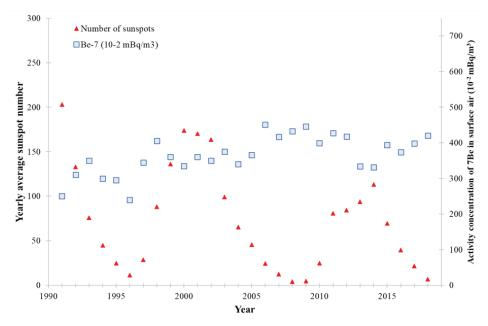


Figure 1 Yearly means of 7Be concentrations in aerosols, averaged over the sampling locations

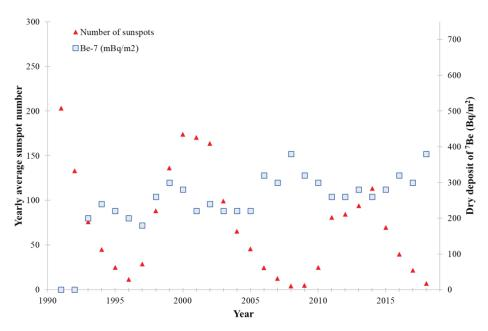


Figure 2 Yearly means of 7Be concentrations in dry deposits, averaged over the sampling locations

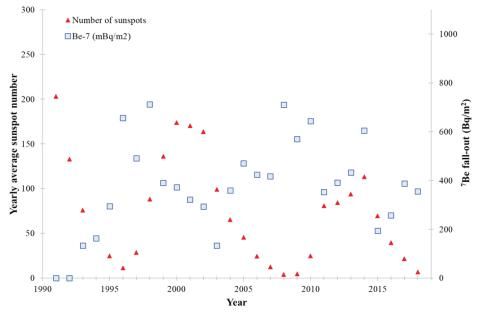


Figure 3 Yearly means of 7Be concentrations in wet deposits, averaged over the sampling points

to the procedure recommended by the EU Commission (20), which says that measurement outcomes below the decision threshold should be conservatively substituted by one-half of the decision threshold. The testing of this procedure has shown that it introduces a smaller systematic influence on the means than the approaches based on best estimates (7). The systematic influence due to the missing results on the yearly averages amounts to about 150 nBq/m³.

DISCUSSION

In order to arrive at reasonable conclusions, we averaged the recorded data across the sampling locations and over a one-year period. Table 1 confirms negative correlations between the mean number of sunspots and activity concentrations of ⁷Be and ²²Na in aerosols and of ⁷Be in dry and wet deposits.

Figure 5 shows a near-unity correlation between ⁷Be and ²²Na activity concentrations in aerosols, which indicates not only their common origin but also their common pathways in the atmosphere.

It is clear that the obtained averages do not provide information about the transport mechanisms in the atmosphere. The time dependencies of ⁷Be and ²²Na in aerosols in Figures 1 and 4 can be described as a wave with a length of 11 years, superimposed on a monotonous function representing the concentrations at high solar

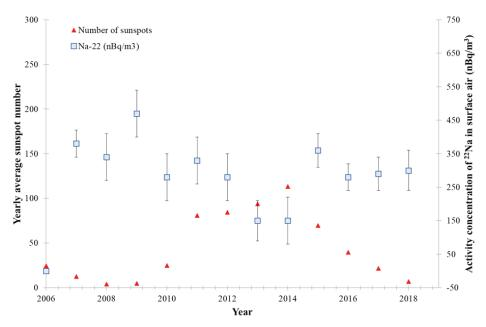


Figure 4 Yearly means of ²²Na concentration in aerosols, averaged over the sampling locations

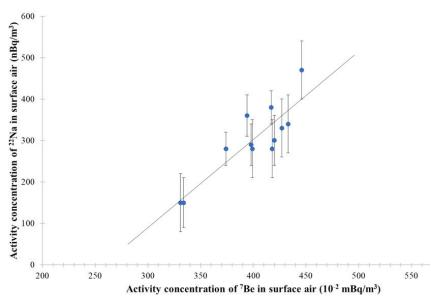


Figure 5 Correlation between yearly means of 7Be and 22Na concentrations in aerosols, averaged over the sampling locations

Table 1 Correlation coefficients between the number of sunspots and the activities of ⁷Be and ²²Na in aerosols and dry and wet depositions

Activity	Value of the correlation coefficient
⁷ Be in aerosols	-0.40
²² Na in aerosols	-0.46
⁷ Be in dry deposition	-0.31
⁷ Be in wet deposition	-0.28

activity. For 7Be, where the presented time interval amounts to more than two solar cycles, a linearly increasing time dependence is assumed, representing longer-term dependence. For ²²Na, in contrast, only a constant can be assumed, because the time interval is only one solar cycle long. By fitting the dependencies, we obtained the ratio of the amplitude of the wave and the height of the monotonous function in the middle of the interval of 0.075±0.021 for ⁷Be and 0.19±0.06 for ²²Na, taking into account systematic influence due to the absence of data for the cold season. The higher ratio for ²²Na indicates that its production is more susceptible to solar activity than the production of ⁷Be. Since solar activity influences the spectrum of the cosmic rays more at low than at high energies (21), it follows that the cosmic rays producing ²²Na have smaller energies than the cosmic rays producing 7Be.

The activity concentrations of the cosmogenic radionuclei in the air and on the soil surface contribute to the yearly ambient dose equivalent. The dose equivalents induced by ⁷Be range between 1.6 and 2.8 10⁻⁷ mSv in the air and between 2.6 and 4.9 10⁻⁷ mSv in dry deposition. The conversion coefficients used were based on the 1999 recommendations by the Joint Working Group of Radiation Protection (22). The assessed yearly effective doses to adults due to inhalation of ⁷Be and ²²Na in the air are in the range of 0.9–1.5 10⁻⁶ mSv and 1.3–4.0 10⁻⁹ mSv, respectively. Here the dose conversion coefficients were taken from Slovene legislation (23). The doses assessed are many orders of magnitude below the doses from the terrestrial and cosmic background.

CONCLUSION

Long-term measurements, performed in the framework of an environmental radioactivity monitoring programme designed for assessing doses to the general population due to natural radioactivity and emissions of radioactive substances from the nuclear power plant Krško are sensitive enough to establish activity concentrations of cosmogenic radionuclides 7Be and 22Na in the atmosphere over many years. However, the sensitivity of spectrum analysis should be improved in order to determine ²²Na activity in the air during the cold season more reliably (24). The measured activities in aerosols (surface air) indicate that 7Be and 22Na follow the same pathways from the stratosphere to the surface air and that the production of ²²Na is more sensitive to the solar activity than the production of ⁷Be. The stability of these results provides an opportunity to assess the quality of the analytical process as a whole, including sampling, sample preparation, and measurements. Our study has demonstrated that activity concentrations in aerosols and dry deposit can be measured consistently, whereas the measurement of activity concentrations in wet fallout suffers from influences that are not well controlled.

Finally, our measurements are reassuring in that the impact of cosmogenic radionuclides (⁷Be, ²²Na) on the health of adult general population, either through inhalation or direct radiation, is low even at peak concentrations.

REFERENCES

- Błażej S, Mietelski JW. Cosmogenic ²²Na, ⁷Be and terrestrial ¹³⁷Cs, ⁴⁰K radionuclides in ground level air samples collected weekly in Kraków (Poland) over years 2003–2006. J Radioanal Nucl Chem 2014;300:747–56. doi: 10.1007/ s10967-014-3049-6
- Tokuyama H, Igarashi S. Seasonal variation in the environmental background level of cosmic-ray-produced ²²Na at Fukui city, Japan. J Environ Radioact 1998;38:147– 61. doi: 0.1016/S0265-931X(97)88739-5
- Steinmann P, Zeller M, Beuret P, Ferreri G, Estier S. Cosmogenic ⁷Be and ²²N in ground level air in Switzerland (1994–2011). J Environ Radioact 2013;124:68–73. doi: 10.1016/j.jenvrad.2013.03.012
- Masarik J, Beer J. Simulation of particle fluxes and cosmogenic nuclide production in the Earth's atmosphere. J Geophys Res 1999;104:12099–112.
- Gafney JS, Marley NA, Cunningham MM. Natural radionuclides in fine aerosols in the Pittsburgh area. Atmos Environ 2004;38:3191–200. doi: 10.1016/j. atmosenv.2004.03.015
- 6. Zhang F, Zhang B, Yang M. ⁷Be atmospheric deposition and soil inventory on the northern Loess Plateau of China. Atmos Environ 2013;77:178-84. doi: 10.1016/j. atmosenv.2013.05.002
- Zorko B, Korun M, Mora Canadas JC, Nicoulaud-Gouin V, Chyly P, Blixt Buhr AM, Lager C, Aquilonius K, Krajewski P. Systematic influences of gamma-ray spectrometry data near the decision threshold for radioactivity measurements in the environment. J Environ Radioact 2016:158/159:119– 28. doi: 10.1016/j.jenvrad.2016.04.009
- Savva M, Anagnostakis M. Determination of ⁷Be, ²¹⁰Pb and ²²Na in air and rainwater samples by gamma-ray spectroscopy [displayed 2 December 2019]. Available at https:// eproceedings.epublishing.ekt.gr/index.php/hnps/article/ view/1852
- Rajacic MM, Todorovic DJ, Krneta Nikolic JD, Puzovic JM. The impact of the Solar magnetic field on ⁷Be activity concentration in aerosols. Appl Radiat Isot 2017;125:27–9. doi: 10.1016/j.apradiso.2017.04.008
- "J. Stefan" Institute. Collection of rainwater and bottom sediment samples [Zbiranje vzorcev deževnice in talnega useda, in Slovene]. LMR-DN-04/05. 2016.
- "J. Stefan" Institute. Preparation of dry residue of water samples [Priprava sušine vzorcev vode, in Slovene]. LMR-DN-06/11. 2017.
- Maver Modec P, Korun M, Martelanc M, Vodednik B. A comparative study of the radon-induced background in lowlevel gamma-ray spectrometers. Appl Radiat Isot 2012;70:324–31. doi: 10.1016/j.apradiso.2011.09.023
- Bučar K, Korun M, Vodenik B. Influence of the thorium decay series on the background of high-resolution gamma-ray spectrometers. Appl Radiat Isot 2012;70:1005–9. doi: 10.1016/j.apradiso.2012.03.014

- Korun M, Maver Modec P, Vodenik B, Zorko B. Uraniuminduced background of germanium gamma-ray spectrometers. Appl Radiat Isot 2012;70:1480–4. doi: 10.1016/j. apradiso.2012.05.001
- Canberra Industries. Model 48-0198 Genie-VMS Spectroscopy System. Meriden: Canberra Industries; 1998.
- Korun M, Martinčič R. Efficiency calibration of gamma-ray spectrometers for volume-source geometry. Appl Radiat Isot 1992;43:29–35. doi: 10.1016/0883-2889(92)90074-O
- McCallum GJ, Coote GE. Influence of source-detector distance on relative intensity and angular correlation measurements with Ge(Li) spectrometers. Nucl Instrum Meth A 1975;130:189–97. doi: 10.1016/0029-554X(75)90173-1
- Korun M, Martinčič R. Activity calculation for voluminous samples in the presence of coincidence summing effects. Nucl Instrum Meth A 1995;225: 600–8. doi: 10.1016/0168-9002(94)01165-6
- Sunspot Index and Long-term Solar Observations (SILSO) [displayed 18 March 2019]. Available at http://sidc.oma.be/ silso/datafiles#total
- Commission of the European Communities. Commission Recommendation of 18 December 2003 on standardized information on radioactive and liquid discharges into the environment from nuclear power reactors and reprocessing plants in normal operation [displayed 2 December 2019].

Available at https://eur-lex.europa.eu/legal-content/EN/TXT/ PDF/?uri=CELEX:32004H0002&from=EN

- Usoskin IG, Kovaltsov GA. Production of cosmogemic ⁷Be isotope in the atmosphere: Full 3-D modelling. J Geophys Res 2008;113:D12107. doi: 10.1029/2007JD009725
- 22. Joint Working Group of Radiation Protection Bureau, Health Canada, Atomic Energy Control Board, and Atomic Energy of Canada Limited. Recommendations on Dose Coefficients for Assessing Doses from Accidental Radionuclide Releases to the Environment. Ottawa: Health Canada; 1999.
- 23. Decree on limit doses, reference levels and radioactive contamination. Official Gazette RS, 18/2018.
- 24. Ali Santoro MC, Anagnostakis MJ, Boshkova T, Camacho A, Iljadica MCF, Collins SM, Perez RD, Delgado JU, Đurašavić M, Duch MA, Elvira VH, Gomes RS, Gudelis A, Gurau D, Hurtado Bermudez S, Idoeta R, Jevremović A, Kandić A, Korun M, Karfopolous K, Laubenstein M, Long S, Margineanu RM, Mitsios I, Mulas D, Nikolić JK, Pantelica A, Medina VP, Pibida L, Potiriadis C, Silva RL, Siri S, Šešlak B, Verheyen L, Vodenik B, Vukanac I, Wiedner H, Zorko B. Determining the probability of locating peaks using computerized peak-location methods in gamma-ray spectra as a function of the relative peak-area uncertainty. Appl Radiat Isot 2019;155:108920. doi: 10.1016/j.apradiso.2019

Negativna korelacija med številom sončevih peg in koncetracijama aktivnosti ⁷Be in ²²Na v površinskem zraku ter njun prispevek k dozi ionizirajočega sevanja

V članku prikazujemo letne povprečne koncentracije kozmogenih radionuklidov ⁷Be in ²²Na v suhem in mokrem usedu in aerosolih od 1991. do 2018. Med koncentracijami aktivnosti ⁷Be in ²²Na v aerosolih v površinskem zraku je zelo dobra korelacija. Časovni odvisnosti koncentracij aktivnosti kozmogenih radionuklidov sta negativno korelirani s povprečnim letnim številom sončevih peg. Časovna odvisnost ²²Na v aerosolih je bolj razgibana kot pri ⁷Be, zato je nastajanje atomov ²²Na v atmosferi bolj povezano s časovnim ciklusom sončeve aktivnosti, kot to velja za atome ⁷Be v zraku. Prispevka kozmogenih radionuklidov k celotni oceni vpliva na prebivalstvo zaradi notranjega obsevanja in zunanjega sevanja sta majhna.

KLJUČNE BESEDE: aerosoli; kozmogeni radionuklidi; mokri used; ocenjena doza ionizirajočega sevanja; sistematični vplivi; suhi used